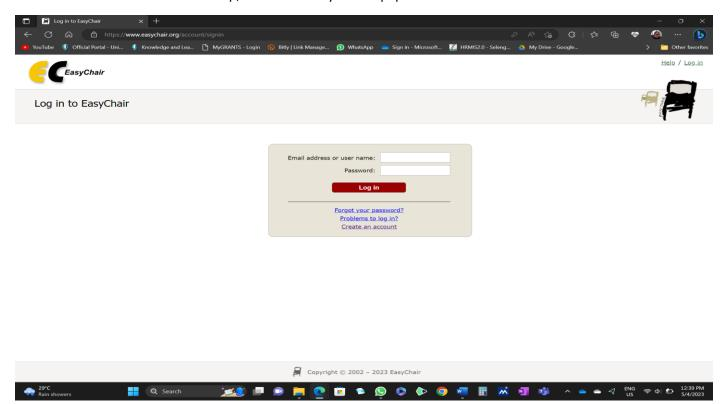
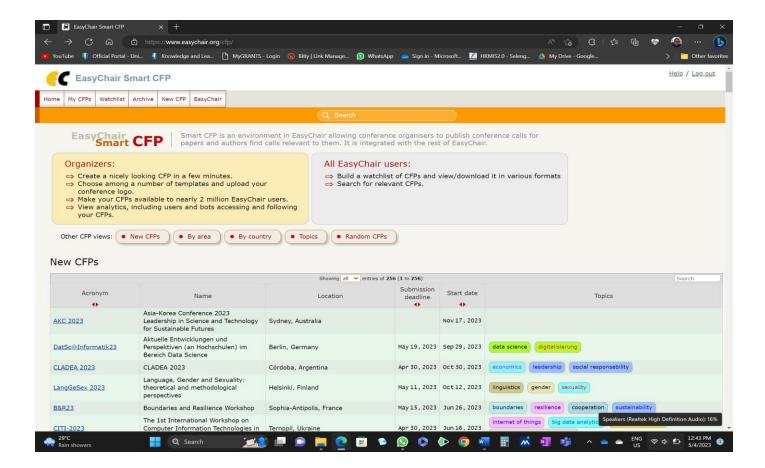
Step for submission full paper in Easychair 1.

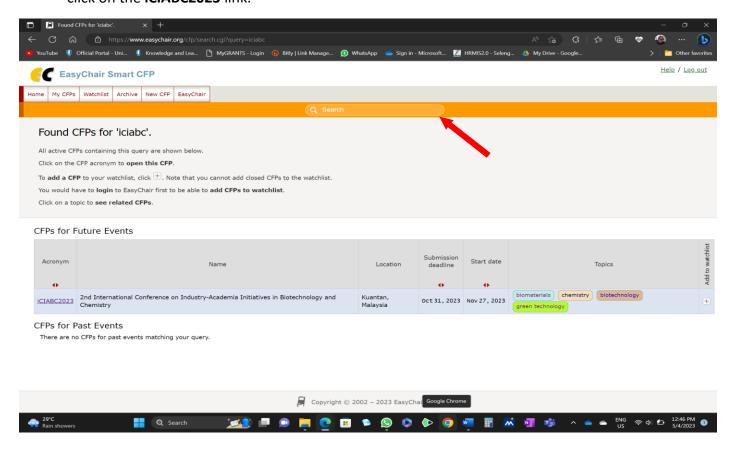
1. Open the Easychair website and log in into your own account. For new user, new account can be created. Picture below is the first step, in submission your full paper.



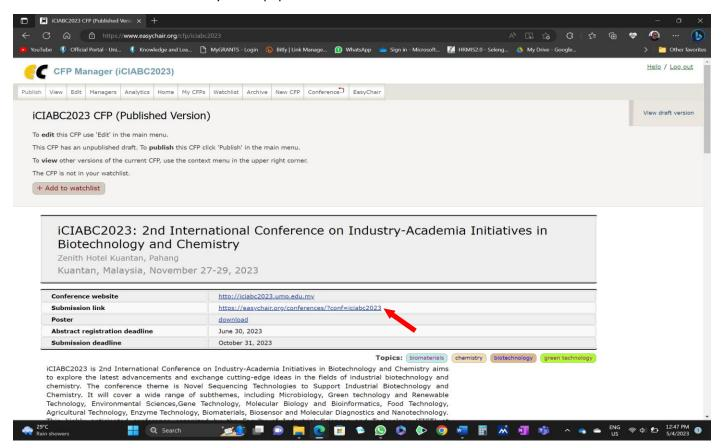
2. Once you have log in into the Easychair platform, choose the Easychair Smart CPF (Call For Papers). Here is the Search section, you can search for **iCIABC2023**.



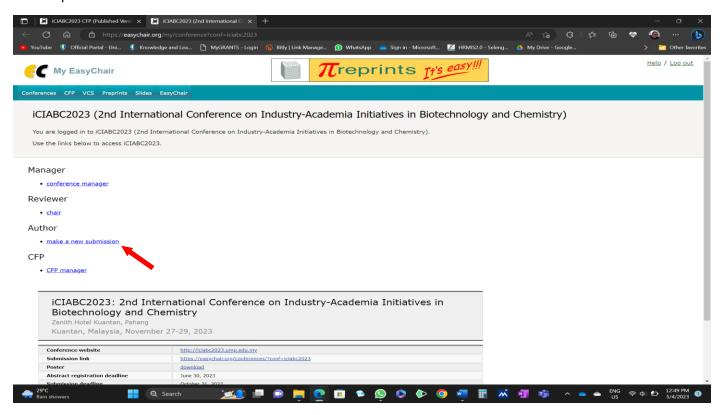
3. Next, based on the search result, you will find the 4th SISTEC URL as indicated in picture below. Please click on the iCIABC2023 link.



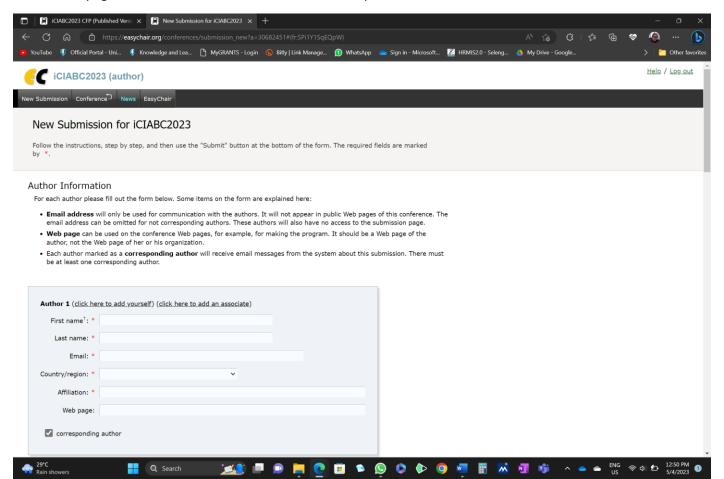
4. From the link, you will be channel into the **iCIABC2023** page in the Easychair platform. Here you can click the submission link to submit you full paper.



5. Next you can select you role as an Author, and click the link of "make a new submission" as indicated in picture below.



6. Next you will be brought to the New Submission for **iCIABC2023** page as indicated in picture below. Here at this page, author need to fill all the information required.



7. Lastly, once all the information has been filled, author need to upload the full paper in the easychair with PDF format.

